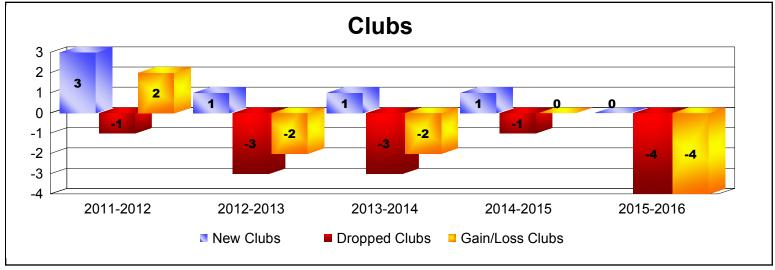
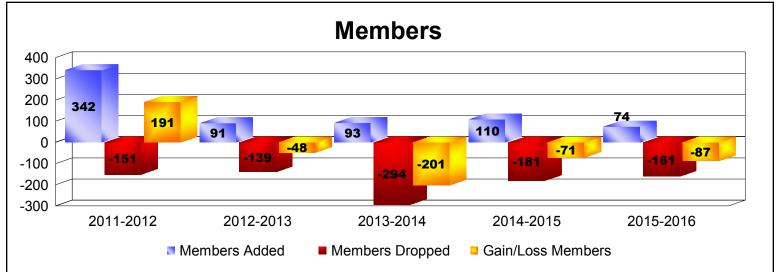
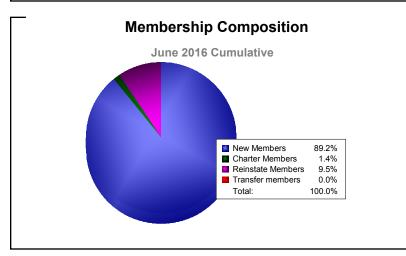
District F 3

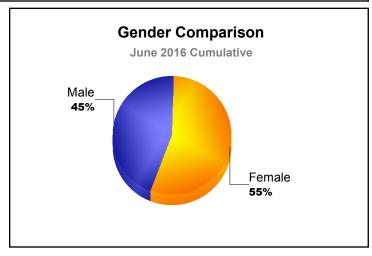
As of June 2016 Cumulative

Year	New Clubs	Dropped Clubs	Gain/ Loss Clubs	New Members	Charter Members	Reinstate Members	Transfer Members	Total Member Added	Total Members Dropped	Gain/ Loss Members
2011-2012	3	-1	2	94	228	16	4	342	-151	191
2012-2013	1	-3	-2	55	31	3	2	91	-139	-48
2013-2014	1	-3	-2	61	26	4	2	93	-294	-201
2014-2015	1	-1	0	71	32	4	3	110	-181	-71
2015-2016	0	-4	-4	66	1	7	0	74	-161	-87
Average	1	-2	-1	69	64	7	2	142	-185	-43









MBR0065 Page 1 of 1 9/15/2016 10:41:59AM